Index of relationship

Ilija Barukčić ¹, ², ³, ⁴, ⁵, ^{6,7}

⁶ Internist, Horandstrasse, DE-26441 Jever, Germany

7 Barukcic@t-online.de

Received: April 25, 2021; Accepted: August 3, 2021; Published: August 5, 2021

Abstract

Aim.

Adding another measure of relationship to the numerous already known measures of relationship makes only sense if the new one measure of relationship brings some advantages over the already known one.

Methods.

A new statistical method, the index of relationship (IOR), is developed which goes far beyond the odds ratio. As an example, the study of Loeb et al. (see also Loeb et al. 2017) has been re-analysed.

Results.

Evidence from different studies on the relationship between testosterone and prostate cancer has been inconsistent. Especially an exposure to testosterone and prostate cancer risk is very controversial. However, the data of the study of Loeb et al. (see also Loeb et al. 2017) support the null-hypothesis:

without sexual activity no prostate cancer.

Conclusion.

Human prostate cancer is a sexually transmitted disease.

Keywords — Cause, Effect, Causal relationship, Testosterone, Sexual activity, Prostate cancer.

I. INTRODUCTION

The hypothesis of testosterone dependence of prostate cancer has been established by Charles Huggins in the year 1941 and later by other too. Huggins et al. (see also Huggins and Hodges 1941) wrote: "... the activity of phosphatases in serum were found to provide objective indices of activity of the neoplasm when the enzymes were increased in amount above normal ... the acid phosphatase of serum is reduced in metastatic carcinoma of the prostate by decreasing the activity of androgens through castration or estrogenic injections and ... this enzyme is increased by injecting androgens ... Testosterone propionate caused an increase of serum acid phosphatase above the preinjection level in these patients. Following the cessation of injections, there was a decline to the preliminary level. "As a result, medical or surgical castration became a first-line treatment of advanced prostate cancer and the male hormone testosterone were demonised. But, it is undeniable that testosterone has various(see also Emmelot-Vonk et al. 2008) especially positive effects on human body including sexual activity, sexual desire, erectile function(see also Rastrelli et al. 2018) and of course on human soul(see also Nead 2019) too. Thus it is hardly surprising that commercial sales(see also Baillargeon et al. 2013) of testosterone have increased substantially in recent years. However, following Huggins et al. (see also Huggins and Hodges 1941), high levels of circulating testosterone might increase the risk of prostate cancer. The crux of the matter here is: what is true and what is false? Following several meta-analysis the uncertainty about testosterone is rapidly disappearing and vanishing from the unknown into the known. Testosterone does not promote prostate cancer development(see also Cui et al. 2014; Bruzzese et al. 2014; Loeb et al. 2017). Therefore, the question is justified, is the male hormone testosterone at the end better than its current reputation? The new measure of relationship, index of relationship (IOR), is exemplified by investigating the relationship between testosterone and prostate cancer too.

¹https://orcid.org/0000-0002-6988-2780

²https://publons.com/researcher/3501739/ilija-barukcic/

³https://www.scopus.com/authid/detail.uri?authorId=37099674500

⁴https://www.scopus.com/authid/detail.uri?authorId=54974181600

⁵https://zenodo.org/search?page=1&size=20&q=keywords:%22Baruk%C4%8Di%C4%87%22&sort=mostviewed

II. MATERIAL AND METHODS

From the beginning of statistics onward the same is interrelated with probability theory. However, what kinds of 'things' are probabilistic statements, or more generally under which circumstances are probabilistic statements true or false and to what extent?

2.1 Material

The subject of study in statistics is among other the relation between data and hypotheses. Summing up, it remains problematic to study anything without some definitions.

2.1.1 Definitions

Contingency table

Definition 2.1 (Contingency table).

The relationship between two Binomial or Bernoulli(Barukčić 2021c) ⁶ distributed random variables At and Bt at a certain Bernoulli trial (or period of time) t can be illustrated by a 2 by 2 table. Furthermore, a 2 by 2 contingency table is able to provide a basic picture of the interrelation between two binomial distributed random variables and is of use to analyse the relationships between them in detail. Karl Pearson was the first to use the term contingency table in his paper "On the Theory of Contingency and Its Relation to Association and Normal Correlation"⁷.

Relativerisk		Outo	Total	
		YES	NO	IULAI
Exposed	YES	p(at)	p(b _t)	p(A _t)
	NO	p(c _t)	p(d _t)	p(<u>A</u> t)
	Total	p(B _t)	p(<u>B</u> t)	+1

where $p(a_t)$ denotes the joint probability of A_t and B_t , $p(b_t)$ denotes the joint probability of A_t and Not B_t , $p(c_t)$ denotes the joint probability of not A_t and B_t and $p(d_t)$ denotes the joint probability of not A_t and Not B_t .

Definition 2.2 (Basic relationships between probabilities of a 2 by 2 table).

In general, it is

$$p(A_t) = p(a_t) + p(b_t) \tag{1}$$

and

$$p(NotA_t) = 1 - p(A_t) = p(c_t) + p(d_t)$$
 (2)

and

$$p(B_t) = p(a_t) + p(c_t)$$
(3)

and

$$p(NotB_{t}) = 1 - p(B_{t}) = p(b_{t}) + p(d_{t})$$
(4)

(**n**)

⁶https://www.matec-conferences.org/articles/matecconf/abs/2021/05/matecconf_cscns20_09032/matecconf_ cscns20 09032.html

⁷https://archive.org/details/cu31924003064833/page/n2/mode/2up

where $p(a_t)$ denotes the joint probability of A_t and B_t . In general, it is

$$p(a_{t}) + p(b_{t}) + p(c_{t}) + p(d_{t}) = +1$$
(5)

In general, the expectation values of $E(A_t)$, $E(\underline{A}_t)$, $E(\underline{B}_t)$, $E(\underline{B}_t)$, N, a, b, c, d, follow under certain conditions as

$$E(A_{t}) \equiv A \equiv N \times (p(A_{t}))$$

$$\equiv N \times (p(a_{t}) + p(b_{t}))$$

$$\equiv a + b$$
(6)

and

$$E(\underline{A}_{t}) \equiv \underline{A} \equiv N \times (p(NotA_{t}))$$

$$\equiv N \times (1 - p(A_{t}))$$

$$\equiv N \times (p(\underline{A}_{t}))$$

$$\equiv N \times (p(c_{t}) + p(d_{t}))$$

$$\equiv c + d$$
(7)

and

$$E(B_{t}) \equiv B \equiv N \times (p(B_{t}))$$

$$\equiv N \times (p(a_{t}) + p(c_{t}))$$

$$\equiv a + c$$
(8)

and

$$E(\underline{B}_{t}) \equiv \underline{B} \equiv N \times (p(NotB_{t}))$$

$$\equiv N \times (1 - p(B_{t}))$$

$$\equiv N \times (p(\underline{B}_{t}))$$

$$\equiv N \times (p(b_{t}) + p(d_{t}))$$

$$\equiv b + d$$
(9)

where $p(a_t)$ denotes the joint probability of A_t and B_t . In general, it is

$$N \equiv N \times 1$$

$$\equiv N \times (p(a_t) + p(b_t) + p(c_t) + p(d_t))$$

$$\equiv a + b + c + d$$
(10)

Independence

Definition 2.3 (Independence).

The independence (Barukčić 2021c) ⁸ of two events A_t and B_t regarded from the standpoint of a certain observer was defined by de Moivre on page 7 as "... therefore, those two Events being independent, the Probability of their both happening will be 1/13 * 1/13 = 1/169"⁹ and Kolmogoroff ¹⁰ and other, as

$$p(a_t) = p(A_t \wedge B_t) = p(A_t) \times p(B_t)$$
(11)

where $p(A_t)$ denotes the probability of an event A_t at the Bernoulli trial t and $p(B_t)$ denotes the probability of another event B_t at the same Bernoulli trial t while $p(a_t)$ denotes the joint probability of $p(A_t \text{ AND } B_t)$ at the same Bernoulli trial t.

⁸https://www.matec-conferences.org/articles/matecconf/abs/2021/05/matecconf_cscns20_09032/matecconf_ cscns20_09032.html

⁹https://doi.org/10.3931/e-rara-10420

¹⁰https://doi.org/10.1007/978-3-642-49888-6

Index of relationship (IOR)

Definition 2.4 (Index of relationship (IOR)).

Due to several reasons, it is not always easy to identify the unique characteristics between two events like A_t and B_t . And more than that, it is difficult to decide what to do, and much more difficult to know in which direction one should think and which decision is right. Sometimes it is helpful to know at least something about the direction of the relationship between two events like A_t and B_t . Under conditions where $p(a_t) = p(A_t \wedge B_t)$, the index of relationship (IOR) is defined as

$$IOR(A_{t}, B_{t}) \equiv \left(\frac{p(A_{t} \land B_{t})}{p(B_{t}) \times p(A_{t})}\right) - 1$$

$$\equiv \left(\frac{p(a_{t})}{p(B_{t}) \times p(A_{t})}\right) - 1$$

$$\equiv \left(\left(\frac{N \times N \times p(a_{t})}{N \times p(B_{t}) \times N \times p(A_{t})}\right) - 1\right)$$

$$\equiv \left(\left(\frac{N \times a}{A \times B}\right) - 1\right)$$
(12)

where $p(A_t)$ denotes the probability of an event A_t at the Bernoulli trial t and $p(B_t)$ denotes the probability of another event B_t at the same Bernoulli trial t while $p(a_t)$ denotes the joint probability of $p(A_t \text{ AND } B_t)$ at the same Bernoulli trial t and a, A and B may denote the expectation values.

Dependence

Definition 2.5 (Dependence).

The Dependence(Barukčić 2021c) 11 of two events A_t and B_t regarded from the standpoint of a certain observer is defined as

$$p(a_{t}) = (p(B_{t}) \times p(A_{t}))^{1/2}$$
(13)

• •

where $p(A_t)$ denotes the probability of an event A_t at the Bernoulli trial t and $p(B_t)$ denotes the probability of another event B_t at the same Bernoulli trial t while $p(a_t)$ denotes the joint probability of $p(A_t \text{ AND } B_t)$ at the same Bernoulli trial t while the dependence of n events¹² follows as

$$p(a_{1,t}, a_{2,t}, \dots, a_{n,t}) = (p(A_{1,t}) \times p(A_{2,t}) \times \dots \times p(A_{n,t}))^{1/n}$$
(14)

Experimental event rate (EER)

Definition 2.6 (Experimental¹³ event rate (EER)).

$$EER(A_{t}, B_{t}) \equiv \frac{p(a_{t})}{p(A_{t})} = \frac{a_{t}}{a_{t} + b_{t}}$$
(15)

Definition 2.7 (Control¹⁴ event rate (CER)).

$$CER(A_{t}, B_{t}) \equiv \frac{p(c_{t})}{p(\underline{A}_{t})} = \frac{c_{t}}{c_{t} + d_{t}}$$
(16)

¹¹https://www.matec-conferences.org/articles/matecconf/abs/2021/05/matecconf_cscns20_09032/matecconf_ cscns20_09032.html

¹²Ilija Barukčić, Die Kausalität, Hamburg: Wissenschaftsverlag, 1989, pp. 57-59.

¹³https://grunigen.lib.uci.edu/sites/all/docs/gml/RRR_ARR_NNT.pdf

¹⁴https://grunigen.lib.uci.edu/sites/all/docs/gml/RRR_ARR_NNT.pdf

Absolute risk reducation (ARR)

Definition 2.8 (Absolute¹⁵ risk reducation (ARR)).

$$ARR(A_{t}, B_{t}) \equiv \frac{p(c_{t})}{p(\underline{A}_{t})} - \frac{p(a_{t})}{p(A_{t})}$$

$$= \frac{c_{t}}{c_{t} + d_{t}} - \frac{a_{t}}{a_{t} + b_{t}}$$

$$= CER(A_{t}, B_{t}) - EER(A_{t}, B_{t})$$
(17)

Number needed to treat (NNT)

Definition 2.9 (Number needed to treat¹⁶ (NNT)).

$$NNT(A_{t}, B_{t}) \equiv \frac{1}{CER(A_{t}, B_{t}) - EER(A_{t}, B_{t})}$$
(18)

Number needed to harm (NNH)

Definition 2.10 (Number needed to harm¹⁷ (NNH)).

$$NNH(A_{t}, B_{t}) \equiv \frac{1}{EER(A_{t}, B_{t}) - CER(A_{t}, B_{t})}$$
(19)

Relative risk (RR)

Definition 2.11 (Relative ¹⁸ risk (RR)).

--(--)

The degree of association between the two binomial variables can be assessed by a number of very different coefficients, the relative (see Cornfield 1951; Sadowsky et al. 1953) risk ¹⁹ is one of them. In this context, see also Sir Ronald Aylmer Fisher's (1890 - 1962) contribution in his publication "The Logic of Inductive Inference"²⁰ (see also Fisher 1935, p. 50). In general, relative risk is defined as

$$RR(A_{t},B_{t}) = \frac{\frac{p(a_{t})}{p(A_{t})}}{\frac{p(c_{t})}{p(NotA_{t})}} = \frac{p(a_{t}) \times p(NotA_{t})}{p(c_{t}) \times p(A_{t})} = \frac{N \times p(a_{t}) \times N \times p(NotA_{t})}{N \times p(c_{t}) \times N \times p(A_{t})} = \frac{a \times (NotA)}{c \times A} = \frac{EER(A_{t},B_{t})}{CER(A_{t},B_{t})}$$
(20)

That what scientist generally understand by relative risk is the ratio of a probability of an event occurring with an exposure versus the probability of an event occurring without an exposure. In other words,

relative risk = (probability(event in exposed group)) / (probability(the same event in not exposed group)). A RR(A_t , B_t) = +1 means that exposure does not affect the outcome or both are independent of each other while RR(A_t , B_t) less than +1 means that the risk of the outcome is decreased by the exposure. In this context, an RR(A_t , B_t) greater than +1 denotes that the risk of the outcome is increased by the exposure. Widely known

problems with odds ratio ²¹ ²² and relative risk ²³ are already documented ²⁴ ²⁵ in literature.

¹⁵https://grunigen.lib.uci.edu/sites/all/docs/gml/RRR_ARR_NNT.pdf

¹⁶https://pubmed.ncbi.nlm.nih.gov/7873954/

¹⁷https://www.ncbi.nlm.nih.gov/pmc/articles/PMC3083982/

¹⁸https://www.ncbi.nlm.nih.gov/pmc/articles/PMC2545775/

¹⁹https://www.ncbi.nlm.nih.gov/books/NBK430824/

²⁰https://www.jstor.org/stable/pdf/2342435.pdf?seq=1

²¹https://www.ncbi.nlm.nih.gov/pubmed/9832001

²²https://www.ncbi.nlm.nih.gov/pmc/articles/PMC6178613/

²³https://www.ncbi.nlm.nih.gov/pmc/articles/PMC522855/

²⁴https://www.crcpress.com/Principles-of-Biostatistics-Second-Edition/Pagano-Gauvreau/p/book/

⁹⁷⁸¹¹³⁸⁵⁹³¹⁴⁵ 25https://www.biometricsociety.org/wp-content/uploads/2018/07/IBS-IBC2012-Final-Programme.compressed.pdf

Example.

According to the Centers for Disease Control and Prevention (CDC)²⁶, an outbreak of varicella (chickenpox) in Oregon (USA) in 2002 was diagnosed in 18 of 152 (12%) vaccinated students²⁷ compared with 3 of 7 (43%) unvaccinated students.

Table 1: Outbreak of varicella (chickenpox) in Orego	on in 2002
--	------------

	Varicella B _t				
		TRUE	FALSE		
Vaccinated	TRUE	a _t = 18	b _t = 134	$A_t = 152$	
At	FALSE	$c_{t} = 3$	$d_t = 4$	$\underline{A}_t = 7$	
		$B_t = 21$	$\underline{B}_{t} = 138$	$N_t = 159$	

 $\langle \rangle$

The risk ratio RR is calculated as follows.

$$RR(A_{t}, B_{t}) \equiv \frac{\frac{p(a_{t})}{p(A_{t})}}{\frac{p(c_{t})}{p(NotA_{t})}} = \frac{p(a_{t}) \times p(NotA_{t})}{p(A_{t}) \times p(c_{t})}$$

$$\equiv \left(\frac{a_{t} \times \underline{A}_{t}}{c_{t} \times A_{t}}\right)$$

$$\equiv \left(\frac{18 \times 7}{3 \times 152}\right)$$

$$\equiv 0.118$$

$$\equiv 0.28$$

$$(21)$$

The risk ratio is RR = 0.28 and less than 1.0 which indicates a decreased risk or protective effect for the children which where vaccinated (exposed to vaccine). However, the risk ratio of 0.28 is completely misleading in this context as can be seen by table 2.

		Var	ricella	
		YES	NO	
Vaccinated	YES	18	134	152
	NO	3	4	7
		21	138	159
Causal r	elations	hip k =	-0,1879	
p Value left	tailed (F	IGD) =	0,0493	
	p (S	INE) =	0,9811	
Ĩ	$\tilde{\chi}^2$ (SINE B _t) =			
Ĩ	$\tilde{\chi}^2$ (SINE <u>A</u> _t) =			
p `	p Value (SINE) =			
	I	=(IOI)	0,8239	
	p	(IOU)=	0,0881	

Table 2:	Vaccinated and	Varicella.
----------	----------------	------------

Taking the data as published by CDC for granted, we need to conclude the following: **without** vaccination **no** outbreak of varicella (chickenpox) in Oregon (USA) in 2002 (p(SINE) = 0.9811; p Value (SINE) = 0.0187; p(IOU) = 0.0881).

However, such a conclusion(Barukčić 2021c) ²⁸ is neither completely justified nor free or errors. A negative causal relationship k (k = -0,1879), even if p(IOU) = 0,0881 is very impressive, does not support the hypothesis

²⁶https://www.cdc.gov/csels/dsepd/ss1978/lesson3/section5.html

²⁷https://pubmed.ncbi.nlm.nih.gov/14993534/

²⁸https://www.matec-conferences.org/articles/matecconf/abs/2021/05/matecconf_cscns20_09032/matecconf_ cscns20_09032.html

of necessary condition. In other words, the data as presented by CDC are self-contradictory²⁹ and cannot be used for such a conclusion. In contrast to this, the close connection between vaccination and outbreak of varicella (chickenpox) in Oregon in 2002 is rather masked than discovered by the risk ratio. Even though it is considered highly desirable, the conclusion that the vaccination protected against an outbreak of varicella (chickenpox) in Oregon (USA) in 2002 is not justified for sure due to the data published³⁰ by CDC. Reason: the study design with p(IOI)=0,8239 has been extremely biased.

Relative risk reduction (RRR)

Definition 2.12 (Relative risk reduction (RRR)).

$$RRR(A_{t}, B_{t}) \equiv \frac{CER(A_{t}, B_{t}) - EER(A_{t}, B_{t})}{CER(A_{t}, B_{t})}$$

$$= 1 - RR(A_{t}, B_{t})$$
(22)

Vaccine efficacy (VE)

Definition 2.13 (Vaccine efficacy (VE)).

Vaccine efficacy is defined as the percentage reduction of a disease in a vaccinated group of people as compared to an unvaccinated group of people.

$$VE(A_{t}, B_{t}) \equiv 100 \times (1 - RR(A_{t}, B_{t}))$$

$$\equiv 100 \times \left(\frac{CER(A_{t}, B_{t}) - EER(A_{t}, B_{t})}{CER(A_{t}, B_{t})}\right)$$
(23)

Historically, vaccine efficacy has been designed to evaluate the efficacy a certain vaccine by Greenwood and Yule³¹ in 1915 for the cholera and typhoid vaccines(Greenwood and G. Udny Yule 1915) and best measured using double-blind, randomized, clinical controlled trials. However, the calculated vaccine efficacy is depending to much on the study design, can lead to erroneous conclusions and is only of very limited value.

Odds ratio (OR)

Definition 2.14 (Odds ratio^{32,33} (OR)).

Odds(see also George Udny Yule and Pearson 1900, p. 273) ratio (OR) is a measure of association³⁴ which quantifies the relationship³⁵ between two binomial distributed random variables (exposure vs. outcome) and is related to Yule's (see also George Udny Yule and Pearson 1900, p. 272) Q(see also George Udny Yule 1912, p. 585/586). Hereafter, consider the table 3.

where

 a_t = number of persons exposed to A_t and with disease B_t

 b_t = number of persons exposed to A_t but without disease \underline{B}_t

 c_t = number of persons unexposed <u>A</u>_t but with disease B_t

 d_t = number of persons unexposed A_t : and without disease B_t

²⁹https://pubmed.ncbi.nlm.nih.gov/14993534/

³⁰https://pubmed.ncbi.nlm.nih.gov/14993534/

³¹https://journals.sagepub.com/doi/10.1177/003591571500801433

³²https://bestpractice.bmj.com/info/toolkit/learn-ebm/how-to-calculate-risk/

³³https://www.ncbi.nlm.nih.gov/pmc/articles/PMC2938757/

³⁴https://www.cdc.gov/csels/dsepd/ss1978/lesson3/section5.html

³⁵https://www.ncbi.nlm.nih.gov/pmc/articles/PMC2545775/

	Conditioned/Outcome Bt			
		TRUE	FALSE	
Condition/Exposure	TRUE	a _t	bt	At
A _t	FALSE	ct	dt	\underline{A}_t
		Bt	$\underline{\mathbf{B}}_{t}$	Nt

Table 3: The two by two table of Bernoulli random variables

 $a_t+c_t = \text{total number of persons with disease } B_t \text{ (case-patients)}$ $b_t+d_t = \text{total number of persons without disease } \underline{B}_t \text{ (controls)}.$

The odds ratio (OR) is defined as

$$OR(A_{t}, B_{t},) \equiv \left(\frac{a_{t}}{b_{t}}\right) \times \left(\frac{c_{t}}{d_{t}}\right)$$
$$\equiv \left(\frac{a_{t} \times d_{t}}{b_{t} \times c_{t}}\right)$$
(24)

Remark 2.1. Under conditions where (b = 0), the measure of association odds ratio will collapse, because we need to divide by zero as can be seen at eq. 24. However, according to today's rules of mathematics, a division by zero is neither allowed nor generally accepted as possible. It does no harm to remind ourselves that in the case b = 0 the event A_t is a sufficient condition of B_t . In other words, odds ratio is not able to recognise elementary relationships of objective reality. In fact, it would be a failure not to recognise how dangerous and less valuable odds ratio is.

Remark 2.2. Under conditions where (c = 0) odds ratio collapses too, because we need again to divide by zero as can be seen at eq. 24. However and again, today's rules of mathematics don't allow us a division by zero. In point of fact, in the case c = 0 it is more than necessary to point out that A_t is a necessary condition of B_t . In other words, odds ratio or the cross-product ratio is not able to recognise elementary relationships of nature like necessary conditions. We can and need to overcome all the epistemological obstacles as backed by odds ratio entirety. Sooner rather than later, we should give up this measure of relationship completely.

Exclusion relationship

Definition 2.15 (Exclusion relationship).

The exclusion(Barukčić 2021c) 36 relationship (At excludes Bt and vice versa) is defined as

$$p(A_t | B_t) = p(b_t) + p(c_t) + p(d_t) = +1$$
(25)

Necessary condition (conditio sine qua non)

Definition 2.16 (Conditio sine³⁷ qua non relationship).

The conditio sine qua non relationship (At is a necessary condition of Bt) is defined as

$$p(A_t \leftarrow B_t) = p(a_t) + p(b_t) + p(d_t) = +1$$
(26)

Remark 2.3. Since thousands of years, human mankind is familiar with the concept of necessary conditions. For example, we all know that air or gaseous oxygen as such is a necessary condition for (human) life. In other words, without gaseous ³⁸ oxygen, there is no (human) life. However, the first documented mathematiziation of the concept of a necessary condition (conditio sine qua non) has been published by Barukčić 1989 ³⁹. Conditions may be necessary without being sufficient and vice versa. Sufficient conditions need not to be necessary. However,

³⁶https://www.matec-conferences.org/articles/matecconf/abs/2021/05/matecconf_cscns20_09032/matecconf_ cscns20_09032.html

³⁷https://www.matec-conferences.org/articles/matecconf/abs/2021/05/matecconf_cscns20_09032/matecconf_ cscns20_09032.html

³⁸https://www.matec-conferences.org/articles/matecconf/abs/2021/05/matecconf_cscns20_09032/matecconf_ cscns20_09032.html

³⁹Ilija Barukčić, Die Kausalität, Hamburg: Wissenschaftsverlag, 1989

there may exist conditions which are both, necessary and sufficient. Nonetheless, any form of a mechanical understanding of a necessary condition may not stand the test of reality forever.

Human experience knows about the relationship between water and human life. It is part of the established knowledge of all of us that **without** water **no** human life. In other words, water itself is a necessary condition of human life. However, there may be some circumstances under which something can turn into its own other and vice versa. In other words, a person who drinks over 1000 litres of water at once (i. e. sea water) will die. Under these certain circumstances, water which is a necessary condition of human life in general turns into the other of itself, into a sufficient condition of human death. It is of great importance to be exact and precise in describing the circumstances, the minima and the maxima, the terms, the definitions, the inclusion and exclusion criteria et cetera of an investigation. In this sense, it is more than appropriate to pay the necessary tribute to Giordano Bruno (1548-1600) who wrote: : "So ist denn von zwei Entgegengesetzten das eine zugleich das Prinzip des anderen \cdots . Wer also die tiefsten Geheimnisse der Natur ergründen will, beobachte und betrachte die Minima und die Maxima des Entgegengesetzten und Widerstreitenden." (see also Bruno 1583, p. 148/149). Translated into English: 'So it is from two opposites at the same time the one the principle of the other \cdots So **if you want to discover the deepest secrets of nature, observe and consider the minima and maxima of the opposite and conflicting**.'

Sufficient condition (conditio per quam)

Definition 2.17 (Conditio per⁴⁰ quam relationship).

The conditio per quam(Barukčić 2021c) ⁴¹ relationship (if A_t then B_t relationship) is defined ⁴² ⁴³ ⁴⁴ ⁴⁵ ⁴⁶ ⁴⁷ ⁴⁸ ⁴⁹ as

$$p(A_t \longrightarrow B_t) = p(a_t) + p(c_t) + p(d_t) = +1$$
(27)

Conditio per quam		Street is wet		
		YES	NO	
lt is raining	YES	+1	+0	A t
	NO	+1	+1	<u>A</u> t
		Bt	<u>B</u> t	

⁴⁰https://www.matec-conferences.org/articles/matecconf/abs/2021/05/matecconf_cscns20_09032/matecconf_ cscns20_09032.html

⁴¹https://www.matec-conferences.org/articles/matecconf/abs/2021/05/matecconf_cscns20_09032/matecconf_ cscns20_09032.html

⁴²https://aip.scitation.org/doi/abs/10.1063/1.3567453

⁴³https://aip.scitation.org/doi/abs/10.1063/1.4773147

⁴⁴https://www.scirp.org/journal/paperinformation.aspx?paperid=69478

⁴⁵https://www.scirp.org/journal/paperinformation.aspx?paperid=67272

⁴⁶http://www.ijapm.org/show-64-515-1.html

⁴⁷https://www.sciencedirect.com/science/article/pii/S1875389211006626

⁴⁸https://view.publitas.com/amph/rjr_2018_4_art-02/page/1

⁴⁹http://jddtonline.info/index.php/jddt/article/view/3385

Remark 2.4. Chile's Atacama desert is a desert plateau covering about 1,000-km (600-mi) strip of land on the Pacific coast. In contrast to the equator where it rains very often, the Atacama desert is widely considered as world's driest nonpolar desert with an average rainfall of as little as 0.04 inches per year. However, a conditio per quam relationship between raining and a street which is wet can be investigated even under these circumstances.

Under conditions of the Atacama desert a thought experiment is performed and the following data were achieved. It rained seldom at this occasion thus that the experimenter put 999 times some water on the street by himself where he performed measurements in order to study what happens if it is not raining.

Conditio per quam (Atacama desert)		The street is wet		
		YES	NO	
lt is raining	YES	1000	0	1000
	NO	999	1	1000
		1999	1	2000

Figure 1: Counterexample. Risk ratio.

The relative risk follows as

$$RR(A_{t}, B_{t}) = \frac{p(a_{t}) \times p(NotA_{t})}{p(A_{t}) \times p(c_{t})} = \frac{1000 \times 1000}{999 \times 1000} = 1.0010$$
(28)

The relative risk has been calculated as RR = 1.0010 while the 95% CI is 0.9990 to 1.0030 and the P value is P = 0.3173. In other words, according to the relative risk, raining is not a risk factor of a wet street or raining and a wet street are independent of each other. For the better understanding, let us repeat this fact again. According to the risk ratio (RR), raining at a certain (period of) time t and a street which is wet at the same (period of) time t are independent of each other. Such a risk ratio based erroneous conclusion is far away from any possible reality and everyday human experience. Therefore, what is becoming more and more visible is how risk ratio is forcing us in an intolerable manner to see reality through foggy statistical glasses. The counterexample (see fig. 1) has provided evidence of the logical inconsistency of the risk ratio. The risk ratio collapsed by the counterexample (see fig. 1) at last like a rotten piece of wood. Formally, even if relative risk is able to recognise a **conditio per quam relationship** in reality the same does not. Above any suspicion, depending upon **study design and other factors**, the relative risk present us a false and completely misleading picture of objective reality. Without any doubt, it is really no longer necessary to hold onto relative risk at all.

Causal relationship k

Definition 2.18 (Causal relationship k⁵⁰).

Nonetheless, mathematically, the causal relationship Barukčić 1989; Barukčić 1997; Barukčić 2005; Barukčić 2016; Barukčić 2017 between a cause U_t (German: Ursache) and an effect W_t (German: Wirkung), denoted by $k(U_t, W_t)$, is defined *at each single Bernoulli trial t* in terms of statistics and probability theory as

$$k(U_{t}, W_{t}) \equiv \frac{\sigma(U_{t}, W_{t})}{\sigma(U_{t}) \times \sigma(W_{t})} \equiv \frac{p(U_{t} \wedge W_{t}) - p(U_{t}) \times p(W_{t})}{\sqrt[2]{(p(U_{t}) \times (1 - p(U_{t}))) \times (p(W_{t}) \times (1 - p(W_{t}))))}}$$

$$(29)$$

where σ (U_t, W_t) denotes the co-variance between a cause U_t and an effect W_t *at every single Bernoulli trial t*, σ (U_t) denotes the standard deviation of a cause U_t at the same single Bernoulli trial t, σ (W_t) denotes the standard deviation of an effect W_t at same single Bernoulli trial t. Table 4 illustrates the theoretically possible relationships between a cause and an effect.

	Effect B _t			
		TRUE		
Cause	TRUE	p(a _t)	p(b _t)	p(U _t)
At	FALSE	$p(c_t)$	$p(d_t)$	$p(\underline{U}_t)$
		p(W _t)	$p(\underline{W}_t)$	+1

Table 4: Sample space and the causal relationship k

Index Of Unfairness (IOU)

Definition 2.19 (Index Of Unfairness).

The quality of big data collected may depend upon several factors. Therefore, it is appropriate to quantify possible collection or extraction bias due to the method used. The index of unfairness (IOU) is defined see Barukčić 2019b as

$$p(IOU) \equiv Absolute\left(\left(\frac{A+B}{N}\right) - 1\right)$$

$$\equiv Absolute\left(\left(\frac{A+B}{N}\right) - 1\right)$$
(30)

Index Of Independence (IOI)

Definition 2.20 (Index Of Independence).

Big data bias due to collection methods and other factors cannot be excluded completely. The index of independence (IOI) is of use in this context and defined see Barukčić 2019a as

$$p(IOI) \equiv Absolute\left(\left(\frac{A+\underline{B}}{N}\right) - 1\right)$$
$$\equiv Absolute\left(\left(\frac{\underline{A}+B}{N}\right) - 1\right)$$
(31)

⁵⁰https://www.matec-conferences.org/articles/matecconf/abs/2021/05/matecconf_cscns20_09032/matecconf_ cscns20_09032.html

2.1.2 Tensor algebra

Anti tensor I

Definition 2.21 (Anti tensor I).

Let $a_{\mu\nu}$ denote a co-variant (lower index) second-rank tensor. Let $b_{\mu\nu}$ denote another co-variant second-rank et cetera. Let $E_{\mu\nu}$ denote the sum of these co-variant second-rank tensors. Let the relationship $a_{\mu\nu} + b_{\mu\nu} + c_{\mu\nu} + ... \equiv E_{\mu\nu}$ be given. A co-variant second-rank anti tensor (see also Barukčić 2020) of a tensor $a_{\mu\nu}$ denoted in general as $\underline{a}_{\mu\nu}$ is defined

$$\underline{a}_{\mu\nu} \equiv E_{\mu\nu} - a_{\mu\nu}$$
$$\equiv b_{\mu\nu} + c_{\mu\nu} + \dots$$
(32)

Anti tensor II

Definition 2.22 (Anti tensor II).

Let $a^{\mu\nu}$ denote a contra-variant (upper index) second-rank tensor. Let $b^{\mu\nu}$ denote another contra-variant (upper index) second-rank et cetera. Let $E^{\mu\nu}$ denote the sum of these contra-variant (upper index) second-rank tensors. Let the relationship $a^{\mu\nu} + b^{\mu\nu} + ... \equiv E^{\mu\nu}$ be given. A co-variant second-rank anti tensor of a tensor $a^{\mu\nu}$ denoted in general as $\underline{a}^{\mu\nu}$ is defined

$$\underline{a}^{\mu\nu} \equiv E^{\mu\nu} - a^{\mu\nu}$$

$$\equiv b^{\mu\nu} + \dots$$
(33)

Anti tensor III

Definition 2.23 (Anti tensor III).

Let $a_{\mu}{}^{\nu}$ denote a mixed second-rank tensor. Let $b_{\mu}{}^{\nu}$ denote another mixed second-rank et cetera. Let $E_{\mu}{}^{\nu}$ denote the sum of these mixed second-rank tensors. Let the relationship $a_{\mu}{}^{\nu} + b_{\mu}{}^{\nu} + ... \equiv E_{\mu}{}^{\nu}$ be given. A mixed second-rank anti tensor of a tensor $a_{\mu}{}^{\nu}$ denoted in general as $\underline{a}_{\mu}{}^{\nu}$ is defined

$$\underline{a}_{\mu}{}^{\nu} \equiv E_{\mu}{}^{\nu} - a_{\mu}{}^{\nu}$$
$$\equiv b_{\mu}{}^{\nu} + \dots$$
(34)

Symmetric and anti symmetric tensors

Definition 2.24 (Symmetric and anti symmetric tensors).

Symmetric tensors of rank 2 may represent many physical properties objective reality. A co-variant second-rank tensor $a_{\mu\nu}$ is symmetric if

$$a_{\mu\nu} \equiv a_{\nu\mu} \tag{35}$$

However, there are circumstances, where a tensor is anti-symmetric. A co-variant second-rank tensor $a_{\mu\nu}$ is anti-symmetric if

$$a_{\mu\nu} \equiv -a_{\nu\mu} \tag{36}$$

Thus far, there are circumstances were an anti-tensor is identical with an anti-symmetrical tensor.

$$a_{\mu\nu} \equiv E_{\mu\nu} - b_{\mu\nu} + \dots \equiv E_{\mu\nu} - \underline{a}_{\mu\nu} \equiv -a_{\nu\mu} \tag{37}$$

Under conditions where $E_{\mu\nu} = 0$, an anti-tensor is identical with an anti-symmetrical tensor or it is

$$-\underline{a}_{\mu\nu} \equiv -a_{\nu\mu} \tag{38}$$

However, an anti-tensor is not identical with an anti-symmetrical tensor as such.

Tensor addition

Definition 2.25 (Tensor addition).

Tensor subtraction

Definition 2.26 (Tensor subtraction).

Multiplication of tensors

Definition 2.27 (Multiplication of tensors).

The distance between any two points in a given space can be measured by kind of a generalized Pythagorean theorem, the metric tensor $g_{\mu\nu}$. Under conditions of general relativity, the metric tensor measures lengths in various directions, and also angles between various directions and is a symmetric rank two tensor and equally more than just a matrix. Let $g_{\mu\nu}$ denote the (metric) tensor, let $g_{\pi\rho}$... denote another (metric) tensor. Following Einstein's "Die Grundlage der allgemeinen Relativitätstheorie "(see A. Einstein 1916, p. 784), it is

$$g_{\mu\nu\pi\rho} \equiv g_{\mu\nu}g_{\pi\rho} \tag{39}$$

and equally

$$g_{\mu\nu\pi\rho\ldots} \equiv g_{\mu\nu}g_{\pi\rho\ldots} \tag{40}$$

The commutative multiplication of tensors

Definition 2.28 (The commutative multiplication of tensors).

Let $a_{\mu\nu}$ denote a second-rank tensor. Let $b_{\mu\nu}$ denote another second-rank tensor. The commutative multiplication of two second-rank tensors is defined as an entrywise multiplication of both tensors. It is

$$a_{\mu\nu} \cap b_{\mu\nu} \equiv c_{\mu\nu} \tag{41}$$

where the sign \cap denotes a commutative multiplication of tensors of the same rank. The commutative multiplication of two tensors of the same rank is commutative, associative and distributive.

Example.

Example of an entrywise multiplication of two tensors of the same rank.

$$\begin{pmatrix}
a_{11} & a_{12} & a_{13} & a_{14} \\
a_{21} & a_{22} & a_{23} & a_{24} \\
a_{31} & a_{32} & a_{33} & a_{34} \\
a_{41} & a_{42} & a_{43} & a_{44}
\end{pmatrix} \cap \begin{pmatrix}
b_{11} & b_{12} & b_{13} & b_{14} \\
b_{21} & b_{22} & b_{23} & b_{24} \\
b_{31} & b_{32} & b_{33} & b_{34} \\
b_{41} & b_{42} & b_{43} & b_{44}
\end{pmatrix} = \begin{pmatrix}
a_{11} \times b_{11} & a_{12} \times b_{12} & a_{13} \times b_{13} & a_{14} \times b_{14} \\
a_{21} \times b_{21} & a_{22} \times b_{22} & a_{23} \times b_{23} & a_{24} \times b_{24} \\
a_{31} \times b_{31} & a_{32} \times b_{32} & a_{33} \times b_{33} & a_{34} \times b_{34} \\
a_{41} \times b_{41} & a_{42} \times b_{42} & a_{43} \times b_{43} & a_{44} \times b_{44}
\end{pmatrix} (42)$$

Jacques Salomon Hadamard (1865-1963), a French mathematician, defined a similar operation of two matrices of the same dimension $i \times j$ (see also Hadamard 1893) which is commutative, associative and distributive. The Hadamard product (also known as the Issai Schur(see also Schur 1911, p. 14) (1875 – 1941) product(see also Davis 1962) or the point wise product) is of use for a commutative matrix multiplication and is defined something as

$$(a \circ b)_{ij} \equiv a_{ij}b_{ij} \tag{43}$$

where the sign \circ denotes an entrywise matrix multiplication.

The tensor double dot product on the closest indices

Definition 2.29 (The tensor double dot product on the closest indices).

Two tensors can be contracted over the first two indices of the second tensor or over the last two indices of the first tensor (double contraction). As is known, a double dot product between two tensors of orders m and n will result in a tensor of order (m + n - 4). Let $a_{\mu\nu}$ and $b_{\mu\nu}$ denote two second-rank tensors. Let : denote the contraction of two tensors $a_{\mu\nu}$ and $b_{\mu\nu}$ on the closest indices, then

$$a:b=a_{\mu\nu}b_{\nu\mu} \tag{44}$$

The tensor double dot product on the non-closest indices

Definition 2.30 (The tensor double dot product on the non-closest indices).

Let $a_{\mu\nu}$ and $b_{\mu\nu}$ denote two second-rank tensors. Let : denote the contraction of two tensors $a_{\mu\nu}$ and $b_{\mu\nu}$ on the non-closest indices, then

$$a\underline{:}b = a_{\mu\nu}b_{\mu\nu} \tag{45}$$

Especially under conditions where both second-rank tensors are symmetric, both definitions of the tensor double dot product coincide but not necessarily in general.

2.1.3 Studies

Married/sexual activity and prostate cancer I Sex has received to little attention in the history of philosophy, science and of human mankind as such and the attention sex did receive was not always been completely unproblematic. Authors like Aristotle himself barely mentioned sex while Christian philosophers were dogmatically active to condemned sex. In turn, authors like Donatien Alphonse François Marquis de Sade (1740 - 1814) advocated to celebrate all(see also Marquis de Sade 1795) types of sexual acts in the extreme. Human sexual desire including the sexual act itself et cetera is at least very complex and directed under usual circumstances at the opposite human gender. However and above all, rooted in natural laws, sex is equally an everlasting ingenious invention of nature of giving and taking of (human) life. The influence of marital status or of regularly, mutual sex of both spouses on prostate cancer has been investigated many times. In general, married should suffer from prostate cancer more frequent than non-married. However, marital status does not exclude sex with other before a marriage and during a marriage. Therefore, marriage as such can be only a weak indicator of sexual intercourse as a path to prostate cancer. In order to detect a kind of a relationship, it is justified to accept a higher p Value. Loeb at al. (see also Loeb et al. 2017) relied on the National Prostate Cancer Register of Sweden and conducted a a nested case-control study which includes all 38,570 prostate cancer cases diagnosed from 2009 to 2012 and equally 192,838 age-matched men free of prostate cancer. Loeb at al. provided additionally data on the relationship between marriage and prostate cancer (see table 5) too.

		Pı	rostate	
		YES	NO	
Married	YES	25684	121279	146963
	NO	12886	71559	84445
		38570	192838	231408
		p(IOI)=	0,468406451	
		p(IOU)=	0,19824293	
Cau	sal relati	ionship k =	0,0286358656	
p Value ri	ght taile	d (HGD) =	0,0000000000	
]	p (SINE) =	0,9443148033	
	p Valu	e (SINE) =	0,0541631584	

Married/sexual activity and prostate cancer II The study of Loeb et al. (see also Loeb et al. 2017) is marked with several limitations. One serious limitation of this study includes a lack of data on sexual activity. In addition, it is assumed that married had sex during the marriage. However, it is not completely absurd to assume that more than 1.000 of 231.408 investigated subjects (= 0,432137178 %) which developed prostate cancer had already sex without being married. Under these assumptions the data of table 5 changes to the data as presented by table 6.

		YES	NO	
Married/Sex	YES	26784	121279	148063
	NO	11786	71559	83345
		38570	192838	231408
		p(IOI)=	0,47315996	
	F	=(IOU)	0,193489421	
Causal	Causal relationship k =			
p Value right tailed (HGD) =			0,0000000000	
p(SINE) =			0,9490683122	
p Value (SINE) =			0,0496564116	

Table 6: Married/sexual activity and prostate cancer II.

However and as already published(see also Barukčić 2019c) somewhere else, it is necessary to accept the null-hypothesis

without sexual activity no prostate cancer (see table 6).

Sexual activity and prostate cancer III But it is more than probable that all 12886 of 231.408 investigated subjects (= 5,568519671 %) which developed prostate cancer had already sex without being married. Furthermore, it can reasonable be assumed that the men investigated were all after puberty and that all of them presumably had been sexually active. Under these assumptions, the data of Loeb et al. (see table 5) changes to the data as presented by table 7.

	Prostate cancer			
		YES	NO	
Sexual activity	YES	38570	121279	159849
	NO	0	71559	71559
		38570	192838	231408
		p(IOI)=	0,524091648	
p(IOU)=			0,142557734	
Causal relationship k =			0,2992303770	
p Value right tailed (HGD) =		0,0000000000		
	p(SINE) =		1,0000000000	
p Value (SINE) =		0,0000000000		

Table 7: Sexual activity and prostate cancer.

The data of Loeb at al. provide striking evidence for the null-hypothesis

without sexual activity no prostate cancer (see table 7).

Prostate cancer is caused by an infectious agent. In the same breath as sex has the potential to create human life, the same sex has the potential to destroy human life too. Sex is a creator and destroyer of human life and may be of life as such.

Testosterone and prostate cancer I Testosterone is involved many step of the male sexual function even if the occurrence of sexual disorders is not automatically related to a decline in testosterone levels. In fact, testosterone may have an impact even on prostate cancer too. Loeb et al. (see also Loeb et al. 2017) provided data on the relationship between any prior prescription of testosterone and prostate cancer (see table 8).

Table 8: Testosterone and prostate cancer I.

		Prostate cancer		
		YES	NO	
Any prior prescription of testosterone	YES	284	1378	1662
	NO	38286	191460	229746
		38570	192838	231408
p(IOI)=			0,15949319	
p(IOU)=			0,826142571	
Causal relationship k =			+ 0,0009592321	
p Value right tailed $(HGD) =$			0,3320389397	
p (EXCL) =			0,9987727304	
$\tilde{\chi}^2 (\text{EXCL} \mathbf{B}_t) =$			2,0912	
рХ	p Value (EXCL) =			
_		IOR =	+0,02522	

The right tailed p Value based on the hyper-geometric distribution is calculated as follows:

$$pValue_{rt} (X \ge 284) \equiv 1 - \sum_{t=0}^{284-1} \left(\frac{\binom{1662}{t} \times \binom{231408 - 1662}{38570 - t}}{\binom{231408}{38570}} \right) \\ \equiv 0,3320389397$$
(46)

The data of Loeb et al. (see also Loeb et al. 2017) are self-contradictory. **Firstly.** The index of independence (p(IOI)=0,15949319) indicates that the data are suitable for the analysis of an exclusion relationship. The exclusion relationship is highly significant (p Value (EXCL) = 0,0012265168). In other words, testosterone excludes prostate cancer. **Secondly.** However, the relationship between testosterone and prostate cancer based on the data of Loeb et al. (see also Loeb et al. 2017) is not quite as simple as it is suggested. The causal relationship k is positive, even if not significant. The index of relationship (IOR) is positive too. However, this is a contradiction. If testosterone excludes prostate cancer then causal relationship k need to be negative and the index of relationship (IOR) need to be negative too. The data support both each other excluding situations. This is a contradiction. The question does arise, may we ignore the causal relationship k and the index of relationship (IOR) under conditions where p(IOI) < 0.2. Nonetheless, the data of Loeb et al. (see also Loeb et al. 2017) are preliminary of limited value on the question testosterone and prostate cancer. Any prior description of testosterone does not necessarily mean an intake of testosterone too. A more differentiated assessment of the issue in question is necessary and warrants further investigation. Especially, it is necessary to consider an intake of testosterone at the time of the diagnosis of prostate cancer.

Testosterone and PSA > 100 In toto, 2548 prostate cancer patient with a prostate-specific antigen (PSA) of about PSA > 100 were not exposed to testosterone. In the same respect, 3 of the prostate cancer patient with a PSA > 100 were exposed to testosterone. These data are viewed by table 9.

PSA > 100				
		YES	NO	
Testosterone	YES	3	275	278
	NO	2548	36750	39298
		2551	37025	39576
	р	=(IOI)=	0,057433798	
p(IOU)=			0,928517283	
Causal relationship k =		-0,0183811527		
p Value $_{left tailed}$ (HGD) =		(GD) =	0,0000117	
p(EXCL) =		0,9999241965		
$\tilde{\chi}^2$ (EXCL A _t) =		0,0324		
$ ilde{\chi}^2$	$\tilde{\chi}^2$ (EXCL B _t) =		0,0035	
p Va	lue (EX	KCL) =	0,0000758006	
-		IOR =	-0.8326	

Table 9: Testosterone and I	PSA 🕽	> 100.
-----------------------------	-------	--------

The left tailed p Value based on the hyper-geometric distribution is calculated as follows:

$$pValue_{\text{left tailed}} (X \le 3) \equiv \sum_{t=0}^{3} \left(\frac{\binom{278}{t} \times \binom{39576 - 278}{2551 - t}}{\binom{39576}{2551}} \right)$$
$$\equiv 0,0000117244$$
(47)

In other words, a prostate-specific antigen or PSA > +100 excluded the prescription of testosterone for prostate cancer patients by physicians or vice versa. However, it is possible to take a very different view, considering this issue. The prescription of testosterone for prostate cancer patients excluded a prostate-specific antigen or PSA > +100. It remains to be found, what was first, the chicken or the egg.

2.1.4 Axioms

Axiom 1. Lex identitatis ⁵¹ ⁵² ⁵³.

$$+1 = +1$$
 (48)

Axiom 2. Lex contradictionis⁵⁴ ⁵⁵ ⁵⁶.

$$+0 = +1$$
 (49)

2.2 Methods

2.2.1 Proof methods

Proof methods like a direct proof 57, proof by contradiction⁵⁸, modus ponens⁵⁹, modus inversus⁶⁰ ⁶¹ and other methods are of use to detect inconsistencies and inadequacies in scientific theories.

⁵¹https://www.scirp.org/journal/paperinformation.aspx?paperid=69478

⁵²https://www.ncbi.nlm.nih.gov/nlmcatalog/101656626

⁵³https://doi.org/10.22270/jddt.v9i2.2389

⁵⁴https://www.ncbi.nlm.nih.gov/nlmcatalog/101656626

⁵⁵https://doi.org/10.22270/jddt.v9i2.2389

⁵⁶https://doi.org/10.22270/jddt.v10i1-s.3856

⁵⁷http://www.ijmttjournal.org/Volume-65/Issue-7/IJMTT-V65I7P524.pdf

⁵⁸https://aip.scitation.org/doi/abs/10.1063/1.3567453

⁵⁹http://www.ijmttjournal.org/Volume-65/Issue-7/IJMTT-V65I7P524.pdf ⁶⁰http://www.ijmttjournal.org/Volume-65/Issue-7/IJMTT-V65I7P524.pdf

⁶¹https://vixra.org/pdf/1911.0410v1.pdf

III. RESULTS

3.3 The identity of distinguished I

Theorem 3.1. In general, the relationship

$$p(A_t \wedge B_t) - p(A_t) \times p(B_t) = (p(a_t) \times p(d_t)) - (p(b_t) \times p(c_t))$$

$$(50)$$

is valid.

Proof by direct proof. Theorem 1 or

$$+1 = +1$$
 (51)

is true. Multiplying by $p(A_t \wedge B_t)$, we obtain

$$p(A_t \wedge B_t) = p(A_t \wedge B_t) \tag{52}$$

Subtracting $p(A_t) \times p(B_t)$, it is

$$p(A_t \wedge B_t) - p(A_t) \times p(B_t) = p(A_t \wedge B_t) - p(A_t) \times p(B_t)$$
(53)

We recall the mathematical identity $p(a_t) = p(A_t \wedge B_t)$. Eq. 53 changes to

$$p(A_{t} \wedge B_{t}) - p(A_{t}) \times p(B_{t}) = p(a_{t})$$

- p(A_{t}) \times p(B_{t}) (54)

or to

$$p(A_{t} \wedge B_{t}) - p(A_{t}) \times p(B_{t}) = p(a_{t}) \times +1$$

- p(A_{t}) \times p(B_{t}) (55)

According to eq. 5 it is $p(a_t) + p(b_t) + p(c_t) + p(d_t) = +1$. Eq. 55 changes to

$$p(A_{t} \wedge B_{t}) - p(A_{t}) \times p(B_{t}) = (p(a_{t}) \times (p(a_{t}) + p(b_{t}) + p(c_{t}) + p(d_{t}))) - p(A_{t}) \times p(B_{t})$$
(56)

According to eq. 1 it is $p(A_t) = (p(a_t) + p(b_t))$. Eq. 56 changes to

$$p(A_{t} \wedge B_{t}) - p(A_{t}) \times p(B_{t}) = (p(a_{t}) \times (p(a_{t}) + p(b_{t}) + p(c_{t}) + p(d_{t}))) - (p(a_{t}) + p(b_{t})) \times p(B_{t})$$
(57)

According to eq. 3 it is $p(B_t) = p(a_t) + p(c_t)$. Eq. 57 changes to

$$p(A_{t} \wedge B_{t}) - p(A_{t}) \times p(B_{t}) = (p(a_{t}) \times (p(a_{t}) + p(b_{t}) + p(c_{t}) + p(d_{t}))) - ((p(a_{t}) + p(b_{t})) \times (p(a_{t}) + p(c_{t})))$$
(58)

Rearranging eq. 58 we obtain

$$p(A_{t} \wedge B_{t}) - p(A_{t}) \times p(B_{t}) = ((p(a_{t}) \times p(a_{t})) + (p(a_{t}) \times p(b_{t})) + (p(a_{t}) \times p(c_{t})) + (p(a_{t}) \times p(d_{t}))) - ((p(a_{t}) \times p(a_{t})) + (p(a_{t}) \times p(b_{t})) + (p(a_{t}) \times p(c_{t})) + (p(b_{t}) \times p(c_{t})))$$
(59)

In other words, it is

$$p(A_{t} \wedge B_{t}) - p(A_{t}) \times p(B_{t}) = (p(a_{t}) \times p(a_{t})) + (p(a_{t}) \times p(b_{t})) + (p(a_{t}) \times p(c_{t})) + (p(a_{t}) \times p(d_{t})) - (p(a_{t}) \times p(a_{t})) - (p(a_{t}) \times p(b_{t})) - (p(a_{t}) \times p(c_{t})) - (p(b_{t}) \times p(c_{t}))$$
(60)

or in general

$$p(A_t \wedge B_t) - p(A_t) \times p(B_t) = (p(a_t) \times p(d_t)) - (p(b_t) \times p(c_t))$$

$$(61)$$

3.4 The identity of distinguished II

Theorem 3.2. In general it is

$$(N \times a) - (A \times B) \equiv (a \times d) - (b \times c)$$
(62)

Proof by direct proof. According to eq. 61, it is

$$p(A_t \wedge B_t) - p(A_t) \times p(B_t) = (p(a_t) \times p(d_t)) - (p(b_t) \times p(c_t))$$
(63)

Multiplying eq. 63 by N, we obtain

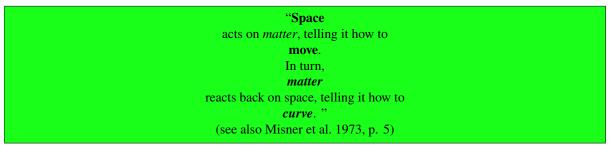
$$N \times N \times p(A_t \wedge B_t) - N \times N \times p(A_t) \times p(B_t) = N \times N \times (p(a_t) \times p(d_t)) - N \times N \times (p(b_t) \times p(c_t))$$
(64)

At the end, according to 1 until eq. 10, it is

$$(N \times a) - (A \times B) \equiv (a \times d) - (b \times c) \tag{65}$$

3.5 Einstein's field equations and the beginning of our world

As is known, Albert Einstein's (1879–1955) own post-Kantianism philosophy of science culminated in the Einstein field equations (see also A. Einstein 1916; Albert Einstein 1917) derived as $G_{\mu\nu} + (\Lambda \times g_{\mu\nu}) = \left(\frac{8 \times \pi \times \gamma}{c^4}\right) \times T_{\mu\nu}$ where $G_{\mu\nu}$ is a rank-2 co-variant tensor describing the space-time curvature (the Einstein tensor) and $\left(\frac{8 \times \pi \times \gamma}{c^4}\right) \times T_{\mu\nu}$ is the stress–energy tensor or the stress–energy–momentum tensor or the energy–momentum tensor of matter while Λ is the cosmological constant (see also Albert Einstein 1917; A. Einstein and Sitter 1932). Misner et al. (see also Misner et al. 1973, p. 5) summarized the Einstein's geometric theory of gravity as follows:



Theorem 3.3. Thus far, let $R_{\mu\nu} = a_{\mu\nu} + b_{\mu\nu} + c_{\mu\nu} + d_{\mu\nu}$ denote the second-rank co-variant Ricci curvature tensor, the trace of the Riemann curvature tensor. Let $a_{\mu\nu}$, $b_{\mu\nu}$, $c_{\mu\nu}$ and $d_{\mu\nu}$ denote the four basic fields of nature, while $a_{\mu\nu}$ denote the stress-energy tensor of ordinary matter, $b_{\mu\nu}$ denote the stress-energy tensor of the electromagnetic field. as known, it is $\frac{8 \times \pi \times \gamma}{4} \times T_{\mu\nu} = a_{\mu\nu} + b_{\mu\nu}$ and $G_{\mu\nu} = a_{\mu\nu} + c_{\mu\nu}$. In general, it is

lectromagnetic field. as known, it is
$$-c^4 \times T_{\mu\nu} = a_{\mu\nu} + b_{\mu\nu}$$
 and $G_{\mu\nu} = a_{\mu\nu} + c_{\mu\nu}$. In general, it is

$$\left(R_{\mu\nu}\cap a_{\mu\nu}\right) - \left(\left(\left(\frac{8\times\pi\times\gamma}{c^4}\right)\times T_{\mu\nu}\right)\cap G_{\mu\nu}\right) = \left(a_{\mu\nu}\cap d_{\mu\nu}\right) - \left(b_{\mu\nu}\cap c_{\mu\nu}\right)$$
(66)

Proof by direct proof. Theorem 1 or

$$+1 = +1$$
 (67)

is true. Multiplying eq. 67 by the Ricci tensor $R_{\mu\nu} = a_{\mu\nu} + b_{\mu\nu} + c_{\mu\nu} + d_{\mu\nu}$, it is

$$(R_{\mu\nu}) = (R_{\mu\nu}) \tag{68}$$

Multiplying eq. 68 by the stress-energy tensor of ordinary matter, $a_{\mu\nu}$, it is

$$\left(R_{\mu\nu} \cap a_{\mu\nu}\right) = \left(R_{\mu\nu} \cap a_{\mu\nu}\right) \tag{69}$$

Subtracting the term $\left(\left(\left(\frac{8\times\pi\times\gamma}{c^4}\right)\times T_{\mu\nu}\right)\cap G_{\mu\nu}\right)$, we obtain

$$\left(R_{\mu\nu}\cap a_{\mu\nu}\right) - \left(\left(\left(\frac{8\times\pi\times\gamma}{c^4}\right)\times T_{\mu\nu}\right)\cap G_{\mu\nu}\right) = \left(R_{\mu\nu}\cap a_{\mu\nu}\right) - \left(\left(\left(\frac{8\times\pi\times\gamma}{c^4}\right)\times T_{\mu\nu}\right)\cap G_{\mu\nu}\right)$$
(70)

It is $R_{\mu\nu} = a_{\mu\nu} + b_{\mu\nu} + c_{\mu\nu} + d_{\mu\nu}$ Eq. 70 changes to

$$(R_{\mu\nu} \cap a_{\mu\nu}) - \left(\left(\left(\frac{8 \times \pi \times \gamma}{c^4} \right) \times T_{\mu\nu} \right) \cap G_{\mu\nu} \right) = (a_{\mu\nu} + b_{\mu\nu} + c_{\mu\nu} + d_{\mu\nu}) \cap a_{\mu\nu} - \left(\left(\left(\frac{8 \times \pi \times \gamma}{c^4} \right) \times T_{\mu\nu} \right) \cap G_{\mu\nu} \right)$$

$$(71)$$

Additionally, it is $\left(\frac{8 \times \pi \times \gamma}{c^4}\right) \times T_{\mu\nu} = a_{\mu\nu} + b_{\mu\nu}$ and $G_{\mu\nu} = a_{\mu\nu} + c_{\mu\nu}$ Eq. 71 changes to

$$(R_{\mu\nu} \cap a_{\mu\nu}) - \left(\left(\left(\frac{8 \times \pi \times \gamma}{c^4} \right) \times T_{\mu\nu} \right) \cap G_{\mu\nu} \right) = (a_{\mu\nu} + b_{\mu\nu} + c_{\mu\nu} + d_{\mu\nu}) \cap a_{\mu\nu} - \left((a_{\mu\nu} + b_{\mu\nu}) \cap (a_{\mu\nu} + c_{\mu\nu}) \right)$$
(72)

Simplifying eq. 72, it is

$$(R_{\mu\nu} \cap a_{\mu\nu}) - \left(\left(\left(\frac{8 \times \pi \times \gamma}{c^4} \right) \times T_{\mu\nu} \right) \cap G_{\mu\nu} \right) = \left((a_{\mu\nu} \cap a_{\mu\nu}) + (a_{\mu\nu} \cap b_{\mu\nu}) + (a_{\mu\nu} \cap c_{\mu\nu}) + (a_{\mu\nu} \cap d_{\mu\nu}) \right) - \left((a_{\mu\nu} \cap a_{\mu\nu}) + (a_{\mu\nu} \cap b_{\mu\nu}) + (a_{\mu\nu} \cap c_{\mu\nu}) + (b_{\mu\nu} \cap c_{\mu\nu}) \right)$$
(73)

and equally according to our today mathematical rules

$$(R_{\mu\nu} \cap a_{\mu\nu}) - \left(\left(\left(\frac{8 \times \pi \times \gamma}{c^4} \right) \times T_{\mu\nu} \right) \cap G_{\mu\nu} \right) = (a_{\mu\nu} \cap a_{\mu\nu}) + (a_{\mu\nu} \cap b_{\mu\nu}) + (a_{\mu\nu} \cap c_{\mu\nu}) + (a_{\mu\nu} \cap d_{\mu\nu}) - (a_{\mu\nu} \cap a_{\mu\nu}) - (a_{\mu\nu} \cap c_{\mu\nu}) - (a_{\mu\nu} \cap c_{\mu\nu}) - (a_{\mu\nu} \cap c_{\mu\nu}) - (b_{\mu\nu} \cap c_{\mu\nu}) \right)$$

$$(74)$$

Equation 74 simplifies as

$$\left(R_{\mu\nu} \cap a_{\mu\nu}\right) - \left(\left(\left(\frac{8 \times \pi \times \gamma}{c^4}\right) \times T_{\mu\nu}\right) \cap G_{\mu\nu}\right) = \left(a_{\mu\nu} \cap d_{\mu\nu}\right) - \left(b_{\mu\nu} \cap c_{\mu\nu}\right)$$
(75)

Remark 3.5. Depending upon several factors, eq. 75 dervied as

$$\left(R_{\mu\nu}\cap a_{\mu\nu}\right) - \left(\left(\left(\frac{8\times\pi\times\gamma}{c^4}\right)\times T_{\mu\nu}\right)\cap G_{\mu\nu}\right) = \left(a_{\mu\nu}\cap d_{\mu\nu}\right) - \left(b_{\mu\nu}\cap c_{\mu\nu}\right)$$
(76)

can be equal to zero, less than zero or greater than zero. Does equation 76 allow something like a **creatio ex** *nihilio*, a creation or a beginning of our world our of nothing, however we may define nothing? Are question like these beyond any human experience?

Physics and the Einstein field equations many times study only something what exists. Consequently, one might expect physics including the Einstein field equations to have little to say about the special case in which nothing, an absence of something, exists. It is necessary to point out, **nothing exists**, it is a nothing, but it is given too. As far as simplicity is concerned, there is a tie between the Einstein field equations and Nothingness as such.

Let us imagine a manifold where $a_{\mu\nu}$, the stress energy tensor of ordinary matter vanish, where $a_{\mu\nu} = 0$. Equation 76 changes to

$$\left(R_{\mu\nu}\cap 0_{\mu\nu}\right) - \left(\left(\left(\frac{8\times\pi\times\gamma}{c^4}\right)\times T_{\mu\nu}\right)\cap G_{\mu\nu}\right) = \left(0_{\mu\nu}\cap d_{\mu\nu}\right) - \left(b_{\mu\nu}\cap c_{\mu\nu}\right)$$
(77)

But by the same reasoning there is nothing rather than something or

$$-\left(\left(\left(\frac{8\times\pi\times\gamma}{c^4}\right)\times T_{\mu\nu}\right)\cap G_{\mu\nu}\right) = -\left(b_{\mu\nu}\cap c_{\mu\nu}\right)$$
(78)

while $b_{\mu\nu}$ contains the entire stress-energy of the manifold studied while $c_{\mu\nu}$ contains the entire gravitational field. Reissner–Nordström were the first to describe a kind of an electrovacuum, a geometry around a charged spherical mass (see also Nordström 1918; Reissner 1916). However, in contrast to Reissner–Nordström electrovacuum, eq. 78 describes regions without ordinary mass $(a_{\mu\nu} = 0)$ where the stress energy tensor $\left(\frac{8 \times \pi \times \gamma}{c^4}\right) \times T_{\mu\nu}$ has not vanished but has passed over into the stress-energy tensor of the electromagnetic field, $b_{\mu\nu}$, completely. In other words, it is $\left(\frac{8 \times \pi \times \gamma}{c^4}\right) \times T_{\mu\nu} = b_{\mu\nu}$. Under these conditions, the stress-energy tensor of the electromagnetic field is the source of the gravitational field $(c_{\mu\nu})$, which itself has not vanished either. Equation 78 describes the flat, the empty negative and is more or less one typical feature of the exact electrovacuum solution of the Einstein field equation and may be of any emptiness at all.

The question is justified, is emptiness or nothingness absolute or relative or both or none and can we know self-consciously anything at all about any emptiness, the void, which does not exist? Radical advocates of a creation out of nothing prefer the possibility of total nothingness. Equation 78 in turn implies that there can be some nothingness but the same is relative too. However, a beginning of our world out of the empty negative is possible, theoretically.

3.6 Index of relationship (IOR) and odds ratio (OR)

Under circumstances where random events like A_t and B_t are fighting(Barukčić 2021c)⁶² amongst themselves or fight constantly one another and are opposed to each other, it is more likely that $IOR(A_t, B_t) < 0$. If $IOR(A_t, B_t) > 0$ then it cannot be excluded that A_t and B_t are somehow conditional upon each other. However the index of dependence and odds ratio are related.

Theorem 3.4. In principle, the index of dependence is more or less a reformulation of odds(see also George Udny Yule and Pearson 1900, p. 273) ratio (OR) in the form

$$IOR(A_t, B_t) = \frac{(OR(A_t, B_t) - 1) \times (b \times c)}{(A \times B)}$$
(79)

Proof. In general, according to theorem 3.2, eq. 65, it is

$$(a \times d) - (b \times c) = (N \times a) - (A \times B)$$
(80)

Dividing by $(b \times c)$ as long as this is allowed and possible, we obtain

$$\frac{(a \times d)}{(b \times c)} - 1 = \frac{(N \times a)}{(b \times c)} - \frac{(A \times B)}{(b \times c)}$$
(81)

or

$$OR(A_{t}, B_{t}) - 1 = \frac{(N \times a)}{(b \times c)} - \frac{(A \times B)}{(b \times c)}$$
(82)

Rearranging eq. 82, we obtain

$$\frac{(OR(A_t, B_t) - 1) \times (b \times c)}{(A \times B)} = \frac{(N \times a) \times (b \times c)}{(b \times c) \times (A \times B)} - \frac{(A \times B) \times (b \times c)}{(b \times c) \times (A \times B)}$$
(83)

or

$$\frac{(OR(A_t, B_t) - 1) \times (b \times c)}{(A \times B)} = \frac{(N \times a)}{(A \times B)} - 1$$
(84)

or

$$\frac{(OR(A_t, B_t) - 1) \times (b \times c)}{(A \times B)} = IOR(A_t, B_t)$$
(85)

From eq. 85 follows that

$$OR(A_{t}, B_{t}) = \left(IOR(A_{t}, B_{t}) \times \frac{(A \times B)}{(b \times c)} \right) + 1$$
(86)

However, there are circumstances where

$$OR(A_{t}, B_{t}) = \left(\frac{a_{t} \times d_{t}}{b_{t} \times c_{t}}\right) \sim IOR(A_{t}, B_{t}) + 1$$
(87)

In contrast to odds ratio, which has to potential to collapse if b = 0 or if c = 0, IOR, the index of dependence does not collapse. However, the index of dependence need not to be completely identical with Yule's Q (see also George Udny Yule and Pearson 1900; George Udny Yule 1912) which itself is defined as

$$Q(A_{t}, B_{t}) \equiv \frac{\left(\frac{a_{t} \times d_{t}}{b_{t} \times c_{t}}\right) - 1}{\left(\frac{a_{t} \times d_{t}}{b_{t} \times c_{t}}\right) + 1}$$

$$\equiv \frac{OR(A_{t}, B_{t}) - 1}{OR(A_{t}, B_{t}) + 1}$$

$$\equiv \frac{\left(IOR(A_{t}, B_{t}) \times \frac{(A \times B)}{(b \times c)}\right)}{\left(IOR(A_{t}, B_{t}) \times \frac{(A \times B)}{(b \times c)}\right) + 2}$$
(88)

⁶²https://www.matec-conferences.org/articles/matecconf/abs/2021/05/matecconf_cscns20_09032/matecconf_ cscns20_09032.html

3.7 Example: Without sexual activity no prostate cancer

Loeb et al. (see also Loeb et al. 2017) provided data on the relationship between marriage (sexual activity) and prostate cancer. The data of Loeb et al. (see table 7) support the null-hypothesis

without sexual activity no prostate cancer.

However, this hypothesis is supported by other studies too. The risk for prostate cancer is reduced significantly among childless men (see also Giwercman et al. 2005).

According to data (see table 10) published by Brawley (see also Brawley 2012) the age distribution of Americans diagnosed with prostate cancer is as follows:

Age range	Prostate cancer proportion (%)
85+	4,4
75-84	19,9
65–74	35,3
55-64	30,7
45–54	9,1
35–44	0,6

Table 10: Age distribution and prostate cancer.

The same data are illustrated by table 11.




Table 11: Age distribution and prostate cancer.

No American has been diagnosed with prostate cancer which has been younger than 35 years. In point of fact, everyday life supports the above hypothesis too. Sexually inactive male children up to an age of 5 years do not suffer frequently from prostate cancer and potentially not at all.

However, in contrast to expectation(see also Snyder 2008), healthy adult men maintain the total testosterone concentrations throughout life after total testosterone peaks at an average age of 19 years. In particular, Kelsey et al. (see also Kelsey et al. 2014) found "no evidence for a further fall in mean total testosterone with increasing age through to old age".

Combining the data of Brawley(see also Brawley 2012) et al. (see table 11) and the graph of Kelsey et al. (see also Kelsey et al. 2014) in one an the same graph, we obtain the following figure:

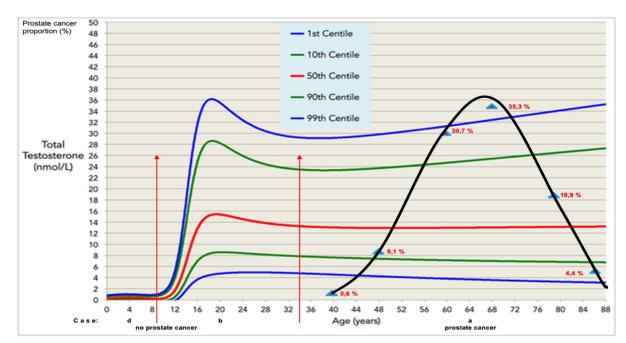


Fig. Total testosterone concentration, age distribution and prostate cancer.

© 2014 Kelsey TW, Li LQ, Mitchell RT, Whelan A, Anderson RA, Wallace WHB (2014) A Validated Age-Related Normative Model for Male Total Testosterone Shows Increasing Variance but No Decline after Age 40 Years. PLoS ONE 9(10): e109346. https://doi.org/10.1371/journal.pone.0109346 (© 2014 Kelsey: Under the terms of the Creative Commons Attribution License.)

Null-hypothesis: Without total testosterone concentration > 2 nmol/l no prostate cancer.

Fictive study

A fictive study under conditions of fair study design (see table 12) of the whole population should obtain data as follows.

Case a = 100 (see figure before):

Indicates the number of people with high/higher testosterone and prostate cancer.

Case **b** = 100 (see figure before):

Indicates the number of people with high/higher testosterone and no prostate cancer.

Case d = 100 (see figure before):

Indicates the number of people with no high/higher testosterone and no prostate cancer.

Case c = 0 (see figure before):

Would indicate the number of people with no high/higher testosterone and still prostate cancer. However, such cases are not observed.

		Prostate cancer		
		YES	NO	
Total testosterone $> 2 \text{ nmol/l}$	YES	100	100	200
	NO	0	100	100
		100	200	300
			0,333333333	
	p(IOI)= p(IOU)=			
	0			
Causal relationship k =			+0,5000000000	
p Value right tailed (HGD) =			0,0000000000	
	1,0000000000			
$ ilde{\chi}^2$	0,0000			
$ ilde{\chi}^2$	$\tilde{\chi}^2 (\text{SINE} \mid \underline{A}_t) =$			
p Value right ta	p Value right tailed (HGD) =			
p V	alue (Sl	NE) =	0,000000000	
	IOR =			

Table 12: Total serum testosterone	> 2 nmol/l and prostate cancer .
------------------------------------	----------------------------------

The right tailed p Value based on the hyper-geometric distribution is calculated as follows:

$$pValue_{\text{right tailed}} (X \ge 100) \equiv 1 - \sum_{t=0}^{100-1} \left(\frac{\binom{200}{t} \times \binom{300-200}{100-t}}{\binom{300}{100}} \right)$$
$$\equiv 0.0000000000 \tag{89}$$

In other words, we have to accept the null-hypothesis:

without total serum testosterone > 2 nmol/l no prostate cancer (p Value = 0,0).

Testosterone is a necessary condition of prostate cancer. However, this does not mean at all that testosterone is the cause of prostate cancer too. Testosterone is responsible for many features of a male human being. Secondary sexual characteristics, spermatogenesis and especially the regulation of libido(see also Sharpe 1984) in the male are determined by the testosterone secretion from the Leydig cells in the testes in response to the gonadotrophin luteinizing hormone (LH) from the anterior pituitary gland. The libido itself leads to sexual activity, the same to a certain infection and the infection itself to prostate cancer. In this sense,

without total serum test osterone > 2 nmol/l no prostate cancer is not incorrect. Under conditions where a \leq d, we expect an IOR of IOR \geq 1,0, a cause effect relationship assumed to be given. Table 13 illustrates this consequence.

		Prostate cancer			
		YES	NO		
Total testosterone $> 2 \text{ nmol/l}$	YES	5	0	5	
	NO	0	100	100	
		5	100	105	
	p	(IOI)=	0		
	p(1	OU)=	0,904761905		
Causal re	elationsh	ip k =	1,000000000		
p Value right ta	ailed (H	GD) =	0,000000104		
	p (SI	NE) =	1,000000000		
$ ilde{\chi}^2$	$\tilde{\chi}^2$ (SINE B _t) =				
$ ilde{\chi}^2$	$\tilde{\chi}^2 (\text{SINE} \mid \underline{A}_t) =$				
p Value right ta	p Value right tailed (HGD) =				
p V	p Value (SINE) =				
	p (IMP) =				
	$\tilde{\chi}^2 (\text{IMP} A_t) =$				
Ĩ	$\tilde{\chi}^2 (\text{IMP} \underline{B}_t) =$				
р	p Value (IMP) =				
	$p(SINE \cap IMP) =$				
	$\tilde{\chi}^2 \text{ (SINE} \cap \text{IMP})_1 =$				
$ ilde{\chi}^2$ (S	$\tilde{\chi}^2 \text{ (SINE} \cap \text{IMP})_2 =$				
p Value (S	p Value (SINE∩IMP) =				
	p(EXCL) =				
	$\tilde{\chi}^2$ (EXCL A _t) =				
	(EXCL	,	5,0000		
p Va	alue (EX	CL) =	0,0465030452		
		IOR =	20,0000		

Table 13: Total testosterone > 2 nmol/l and prostate cancer .

The right tailed p Value based on the hyper-geometric distribution is calculated as follows:

$$pValue_{\text{right tailed}} (X \ge 5) \equiv 1 - \sum_{t=0}^{5-1} \left(\frac{\binom{5}{t} \times \binom{105-5}{5-t}}{\binom{105}{5}} \right) \equiv 0,000000104$$
(90)

We obtained an IOR = +0,5 (see table 12) while $a \le d$, which indicates a kind of a relationship. However, a causal relationship is under these conditions not really convincing.

3.8 Counterexample: Conditio sine qua non

Physical experiments or turning points in changes of objective reality as such might manifest themselves by mass extinctions of logical fallacies in science, too. In this context, a look into the past is of help to correct our sometimes unrealistic (and wishful) thinking. It is worth paying special tribute to the fact that one single counter-example is enough to refute a scientific position, a theorem, a rule et cetera. The sudden mass extinction of the dinosaurs (i.e. in terms of the Chicxulub impact of a large asteroid at the end of the Cretaceous period (see also Renne et al. 2013)) approximately 66 million years ago is such a fundamental event.

Theorem 3.5 (PROOF BY COUNTER-EXAMPLE).

Let $_{R}U_{t}$ denote the existence of sufficient amounts of gaseous oxygen approximately 66 million years ago. Let $_{R}W_{t+66 \text{ million years later}}$ denote the existence of the dinosaurs today (i.e. August 5, 2021, that is, approximately 66 million years later).

The conditio sine qua non relationship (necessary condition) between two events like $_{R}U_{t}$ and $_{R}W_{t}$ should be analysed at the same (period of) time t.

Proof by counter-example. Let us assume, approximately 66 million years ago, the relationship **without** the existence of sufficient amounts of gaseous oxygen **no** existence of the dinosaurs has been given (see table 14, Bernoulli trials 1-4.).

Bernoulli trial t	time	Gaseous oxygen	Dinosaurs alive	Conditio sine qua non
1	Approximately 66 million years ago	1	1	1
2	Approximately 66 million years ago	1	0	1
3	Approximately 66 million years ago	0	1	0
4	Approximately 66 million years ago	0	0	1
5	Today	1	0	1
6	Today	1	0	1
7	Today	0	0	1
8	Today	0	0	1

Table 14: Without gaseous oxygen, no dinosaurs.

In other words, we found the relationship without gaseous oxygen, no dinosaurs, as being valid about 65 million years ago. However, we do not know approximately 65 million years ago what will be today, approximately 65 million years later. Approximately 65 million years later, the dinosaurs may have evolved and may no longer depend on gaseous oxygen et cetera. Today, approximately 65 million years later, the dinosaurs are not alive, we cannot proof this relationship. Nonetheless and formally, today's data (see table 14, Bernoulli trials 5-8) do not contradict the relationship which has been valid approximately 65 million years ago. Unfortunately, it is not possible to prove this relationship today, a similar case to Bernoulli trial 1 and 3 (see table 14) cannot be observed, dinosaurs are no longer alive. For all these reasons, the conditio sine qua non relationship (necessary condition) between two events like $_{R}U_{t}$ and $_{R}W_{t}$ should be proved by data achieved at the same (period of) time t.

In general, the analysis of time sequences is of course possible and sometimes necessary, but requires special (see also Barukčić 2021a, pp. 225-248) attention in order to prevent logical fallacies (especially post hoc, ergo propter hoc).

IV. DISCUSSION

Contrary to expectation, the study of Loeb et al. (see also Loeb et al. 2017) has not been able to clarify the relationship between testosterone and prostate cancer definitely. Nonetheless, the data suggest to some extent(see also Barukčić 2021b) that there is no relationship, however, the same data are self-contradictory too and of limited value with respect to this issue. Further and more differentiated investigations are necessary on this topic.

However, the limited data of Loeb et al. seems to indicate that prostate cancer is caused by an infectious agent. According to the data of Loeb et al.

without sexual activity no prostate cancer.

This is not really surprising since human papillomavirus has been identified as the cause(see also Barukčić 2019c) of human prostate(see also Lawson and Glenn 2020) cancer.

V. CONCLUSION

The relationship between testosterone and prostate cancer has not yet been conclusively clarified by Loeb et al. (see also Loeb et al. 2017) and by other too. This issue warrants further investigation.

VI. ACKNOWLEDGMENTS

No funding or any financial support by a third party was received. Thanks to Zotero, Overleaf, Gnuplot, TexShop and other tools.

VII. PATIENT CONSENT FOR PUBLICATION

Not required.

VIII. CONFLICT OF INTEREST STATEMENT

No conflict of interest to declare.

IX. Important note

Before reading this article note can be taken that it was not possible to publish the content of this paper by a Web of Science, EBSCO, Scopus, PubMed/Medline et cetera indexed journal in our times. Ultimately it is the responsibility of each individual reader her/himself to decide which theoretical, practical and other conclusions should and need to be drawn from this.

X. PRIVATE NOTE

Liebe Eva, alles gute zu deinem heutigen Geburtstag. Jever, August 5, 2021 Ilija Barukčić und Helke Krieger

XI. REFERENCES

- Baillargeon, Jacques et al. (Aug. 2013). "Trends in androgen prescribing in the United States, 2001 to 2011". In: *JAMA internal medicine* 173.15, pp. 1465–1466. ISSN: 2168-6114. DOI: 10.1001/jamainternmed.2013. 6895.
- Barukčić, Ilija (Jan. 1989). Die Kausalität. 1. Aufl. Hamburg: Wiss.-Verl. ISBN: 3-9802216-0-1.
- (Jan. 1997). Die Kausalität. 2., völlig überarb. Aufl. Wilhelmshaven: Scientia. ISBN: 3-9802216-4-4.
- (Jan. 2005). *Causality: New statistical methods*. Norderstedt, Germany: Books on Demand GmbH. ISBN: 978-3-8334-3645-1.
- (Jan. 2016). "The Mathematical Formula of the Causal Relationship k". In: International Journal of Applied Physics and Mathematics 6.2, pp. 45–65. DOI: 10.17706/ijapm.2016.6.2.45-65.
- (2017). Theoriae causalitatis principia mathematica. Norderstedt: Books on Demand. ISBN: 978-3-7448-1593-2.
- (Oct. 2019a). "Index of Independence". en. In: *Modern Health Science* 2.2, pp. 1–25. ISSN: 2576-7305. DOI: 10.30560/mhs.v2n2p1. URL: https://j.ideasspread.org/index.php/mhs/article/view/331 (visited on 10/11/2019).
- (Apr. 2019b). "Index of Unfairness". In: *Modern Health Science* 2.1, p22. ISSN: 2576-7305, 2576-7291. DOI: 10.30560/mhs.v2n1p22. URL: https://j.ideasspread.org/index.php/mhs/article/view/260 (visited on 05/04/2019).
- (Aug. 2019c). "Human papillomavirus is the cause of human prostate cancer". In: Journal of Drug Delivery and Therapeutics 9.4-s4-s, pp. 577–588. ISSN: 2250-1177. DOI: 10.22270/jddt.v9i4-s.3385.
- (2020). "Einstein's field equations and non-locality". English. In: International Journal of Mathematics Trends and Technology IJMTT 66.6. Publisher: Seventh Sense Research Group SSRG, pp. 146–167. DOI: 10.14445/ 22315373/IJMTT-V66I6P515. URL: http://www.ijmttjournal.org/archive/ijmtt-v66i6p515 (visited on 06/25/2020).
- (Aug. 2021a). Theoriae causalitatis principia mathematica. Second edition. Books on Demand GmbH. ISBN: 978-3-7543-3134-7.
- (Feb. 2021b). "The logical content of the risk ratio". In: *Causation* 16.4, pp. 5–41. DOI: 10.5281/zenodo. 4679509. URL: https://doi.org/10.5281/zenodo.4679509.
- (2021c). "The causal relationship k". In: *MATEC Web of Conferences* 336, p. 09032. ISSN: 2261-236X. DOI: 10.1051/matecconf/202133609032.
- Brawley, Otis W. (Apr. 2012). "Prostate cancer epidemiology in the United States". In: *World Journal of Urology* 30.2, pp. 195–200. ISSN: 1433-8726. DOI: 10.1007/s00345-012-0824-2.
- Bruno, Giordano (1583). De la causa, principio et uno. Translated into German: Über die Ursache, das Prinzip und das Eine. Translation by Reclam, Stuttgart 1986. Reclams Universal-Bibliothek. Publisher: Unknown. ISBN: 978-3-15-005113-9.
- Bruzzese, Dario et al. (Dec. 2014). "Prostate health index vs percent free prostate-specific antigen for prostate cancer detection in men with "gray" prostate-specific antigen levels at first biopsy: systematic review and meta-analysis". In: *Translational Research: The Journal of Laboratory and Clinical Medicine* 164.6, pp. 444–451. ISSN: 1878-1810. DOI: 10.1016/j.trsl.2014.06.006.
- Cornfield, J. (June 1951). "A method of estimating comparative rates from clinical data; applications to cancer of the lung, breast, and cervix". In: *Journal of the National Cancer Institute* 11.6, pp. 1269–1275. ISSN: 0027-8874.
- Cui, Y. et al. (Jan. 2014). "The effect of testosterone replacement therapy on prostate cancer: a systematic review and meta-analysis". In: *Prostate Cancer and Prostatic Diseases* 17.2, pp. 132–143. ISSN: 1476-5608. DOI: 10.1038/pcan.2013.60.
- Davis, Chandler (Dec. 1962). "The norm of the Schur product operation". In: *Numerische Mathematik* 4.1, pp. 343–344. ISSN: 0945-3245. DOI: 10.1007/BF01386329.
- Einstein, A. (1916). "Die Grundlage der allgemeinen Relativitätstheorie". In: Annalen der Physik 354.7, pp. 769–822. ISSN: 1521-3889. DOI: https://doi.org/10.1002/andp.19163540702.
- Einstein, A. and W. de Sitter (Mar. 1932). "On the Relation between the Expansion and the Mean Density of the Universe". In: *Proceedings of the National Academy of Sciences* 18.3, pp. 213–214. ISSN: 0027-8424, 1091-6490. DOI: 10.1073/pnas.18.3.213.
- Einstein, Albert (1917). "Kosmologische Betrachtungen zur allgemeinen Relativitätstheorie". In: Sitzungsberichte der Königlich Preußischen Akademie der Wissenschaften (Berlin), pp. 142–152.

- Emmelot-Vonk, Marielle H. et al. (Jan. 2008). "Effect of testosterone supplementation on functional mobility, cognition, and other parameters in older men: a randomized controlled trial". In: *JAMA* 299.1, pp. 39–52. ISSN: 1538-3598. DOI: 10.1001/jama.2007.51.
- Fisher, Ronald Aylmer (1935). "The Logic of Inductive Inference". In: *Journal of the Royal Statistical Society* 98.1, pp. 39–82. ISSN: 0952-8385. DOI: 10.2307/2342435.
- Giwercman, Aleksander et al. (June 2005). "Reduced risk of prostate cancer in men who are childless as compared to those who have fathered a child: a population based case-control study". In: *International Journal of Cancer* 115.6, pp. 994–997. ISSN: 0020-7136. DOI: 10.1002/ijc.20963.
- Greenwood, Major and G. Udny Yule (June 1915). "The Statistics of Anti-Typhoid and Anti-Cholera Inoculations, and the Interpretation of Such Statistics in General". In: *Proceedings of the Royal Society of Medicine* 8, pp. 113–194. ISSN: 0035-9157. DOI: 10.1177/003591571500801433.
- Hadamard, Jacques (1893). "Rèsolution d'une question relative aux dèterminants". In: *Bulletin des Sciences Mathématiques* 2.17, pp. 240–246.
- Huggins, Charles M. and Clarence V Hodges (1941). "Studies on prostatic cancer: I. The Effect of Castration, of Estrogen and of Androgen Injection on Serum Phosphatases in Metastatic Carcinoma of the Prostate". In: *Cancer Research* 1941.1, pp. 293–297. DOI: https://doi.org/10.1016/s0022-5347(05)64820-3.
- Kelsey, Thomas W. et al. (2014). "A validated age-related normative model for male total testosterone shows increasing variance but no decline after age 40 years". In: *PloS One* 9.10, e109346. ISSN: 1932-6203. DOI: 10.1371/journal.pone.0109346.
- Lawson, James S. and Wendy K. Glenn (2020). "Evidence for a causal role by human papillomaviruses in prostate cancer a systematic review". In: *Infectious Agents and Cancer* 15, p. 41. ISSN: 1750-9378. DOI: 10.1186/s13027-020-00305-8.
- Loeb, Stacy et al. (May 2017). "Testosterone Replacement Therapy and Risk of Favorable and Aggressive Prostate Cancer". In: *Journal of Clinical Oncology: Official Journal of the American Society of Clinical Oncology* 35.13, pp. 1430–1436. ISSN: 1527-7755. DOI: 10.1200/JCO.2016.69.5304.
- Marquis de Sade, Donatien-Alphonse-François (1795). *La philosophie dans le boudoir ou les instituteurs immoraux. Dialogues destinés à l'éducation des jeunes demoiselles.* aux dépens de la Compagnie.
- Misner, Charles W., Kip S. Thorne, and John Archibald Wheeler (1973). *Gravitation*. W. H. Freeman. ISBN: 978-0-7167-0334-1.
- Nead, Kevin T. (June 2019). "Androgens and depression: a review and update". In: *Current Opinion in Endocrinology, Diabetes, and Obesity* 26.3, pp. 175–179. ISSN: 1752-2978. DOI: 10.1097/MED.00000000000477.
- Nordström, G. (1918). "On the Energy of the Gravitation field in Einstein's Theory". In: *Koninklijke Nederlandse Akademie van Wetenschappen Proceedings Series B Physical Sciences* 20, pp. 1238–1245.
- Rastrelli, Giulia, Giovanni Corona, and Mario Maggi (June 2018). "Testosterone and sexual function in men". In: *Maturitas* 112, pp. 46–52. ISSN: 1873-4111. DOI: 10.1016/j.maturitas.2018.04.004.
- Reissner, H. (1916). "Über die Eigengravitation des elektrischen Feldes nach der Einsteinschen Theorie". In: Annalen der Physik 355.9, pp. 106–120. ISSN: 1521-3889. DOI: https://doi.org/10.1002/andp. 19163550905.
- Renne, Paul R. et al. (Feb. 2013). "Time scales of critical events around the Cretaceous-Paleogene boundary". In: *Science (New York, N.Y.)* 339.6120, pp. 684–687. ISSN: 1095-9203. DOI: 10.1126/science.1230492.
- Sadowsky, D. A., A. G. Gilliam, and J. Cornfield (Apr. 1953). "The statistical association between smoking and carcinoma of the lung". In: *Journal of the National Cancer Institute* 13.5, pp. 1237–1258. ISSN: 0027-8874.
- Schur, J. (July 1911). "Bemerkungen zur Theorie der beschränkten Bilinearformen mit unendlich vielen Veränderlichen." In: *Journal für die reine und angewandte Mathematik (Crelles Journal)* 1911.140, pp. 1–28. ISSN: 0075-4102, 1435-5345. DOI: 10.1515/crll.1911.140.1.
- Sharpe, R. M. (Feb. 1984). "Intratesticular factors controlling testicular function". In: *Biology of Reproduction* 30.1, pp. 29–49. ISSN: 0006-3363. DOI: 10.1095/biolreprod30.1.29.
- Snyder, Peter J. (July 2008). "Decreasing testosterone with increasing age: more factors, more questions". In: *The Journal of Clinical Endocrinology and Metabolism* 93.7, pp. 2477–2478. ISSN: 0021-972X. DOI: 10.1210/jc.2008-0922.
- Yule, George Udny (1912). "On the Methods of Measuring Association Between Two Attributes". In: *Journal of the Royal Statistical Society* 75.6, pp. 579–652. ISSN: 0952-8385. DOI: 10.2307/2340126.
- Yule, George Udny and Karl Pearson (Jan. 1900). "VII. On the association of attributes in statistics: with illustrations from the material of the childhood society, &c". In: *Philosophical Transactions of the Royal Society of London.* Series A, Containing Papers of a Mathematical or Physical Character 194.252–261, pp. 257–319. DOI: 10.1098/rsta.1900.0019.